# SUB\*ZERO

#### CL3650U/O



#### **FEATURES**

Legacy product image shown; actual product varies slightly.

Split Climate™ intelligent cooling system revolutionizes Sub-Zero's already-superior preservation capabilities, keeping food even fresher for longer

ClearSight™ LED lighting system fully illuminates the interior and reduces shadows

Sleek stainless accents trim the interior, matching the sophistication of the exterior

Touch control panel is conveniently located for easy access at the tap of a finger

Night Mode optimizes the interior lighting based on the detected ambient light, reducing the brightness by 90% in dim environments

Lift the base of the flip-up dairy compartment to store taller items on the shelf below

The base of the expandable freezer basket conveniently slides out of the way, offering customizable storage for taller items below

Filtered ice is ready on demand; activate Max Ice Mode to temporarily increase ice production

Wi-Fi enabled for convenient remote access using the Sub-Zero Group Owner's App

Sub-Zero offers an industry-leading full two-year warranty on appliances, along with a full five-year sealed system warranty

### **ACCESSORIES**

**Custom Front Panel Mounting Kit** 

Custom Side Panel Mounting Kit

Egg Container

Grille Frame - 84"

Stainless Steel Flush Inset Grille Panel

Stainless Steel Side Panel

Water Filter

**Dual Installation Kits** 

Stainless Steel Flush Inset Door and Drawer Panels with Pro Handle

Stainless Steel Flush Inset Door and Drawer Panels with Tubular Handle

Classic Stainless Steel Pro Louvered Grilles

Stainless Steel Pro Handles

Stainless Steel Tubular Handles

Stainless Steel Kickplate

Accessories are available through an authorized dealer. For local dealer information, visit <a href="mailto:subzero-wolf.com/locator">subzero-wolf.com/locator</a>.



## **HANDLE ACCESSORIES**



# **PRODUCT DETAILS**

#### REFRIGERATOR

- 4 glass refrigerator shelves (3 adjustable; 1 stationary)
- · 2 crisper drawers with removable dividers
- · 3 refrigerator door bins (2 adjustable; 1 stationary)
- · 1 flip-up dairy compartment
- Air purification system
- LED refrigerator and freezer lights

#### **FREEZER**

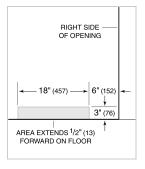
- Full-extension drawer
- · Water filtration system
- · Automatic ice maker with removable ice container



# **PRODUCT SPECIFICATIONS**

Model	CL3650U/O
Dimensions	36"W x 84"H x 24"D
Refrigerator Capacity	15.5 cu. ft.
Freezer Capacity	5.2 cu. ft.
Weight	547 lbs
Plumbing Supply	1/4" OD copper, braided stainless steel or PEX tubing
Plumbing Pressure	35–120 psi
Receptacle	3-prong grounding-type

# **PLUMBING**



PANEL SPECIFICATIONS For complete panels specifications including width/height, weight requirements, thickness requirements and offset details visit subzerowolf.com/builtinconfigurator.

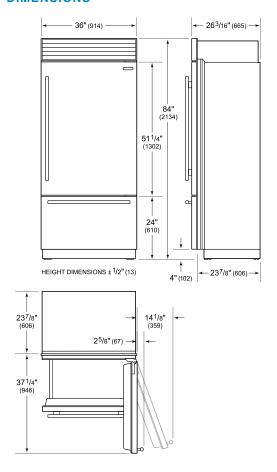
NOTE: Dimensions in parenthesis are in millimeters unless otherwise specified

# **INTERIOR VIEW**

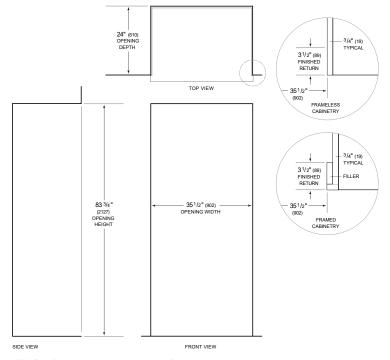


This illustration is intended for interior reference only and may not represent the exterior of the model being specified.

#### **DIMENSIONS**



# STANDARD INSTALLATION



NOTE:  $3^1/2^n$  (89) finished returns will be visible and should be finished to match cabinetry Shaded line represents profile of unit.